



How We're Going To Make Money

Asset prices trend.

We know this for a fact.

The data is available going back over 100 years.

I encourage you to go back and see for yourself.

What you'll also find is that certain types of trends last longer than others.

When you have an asset or group of assets trending in the same direction all over the world, the profits can be life changing.

And that's what we have here today.

Let's start with a long-term chart of Gold which is currently breaking out to new all-time highs.

Gold prices have never been higher:





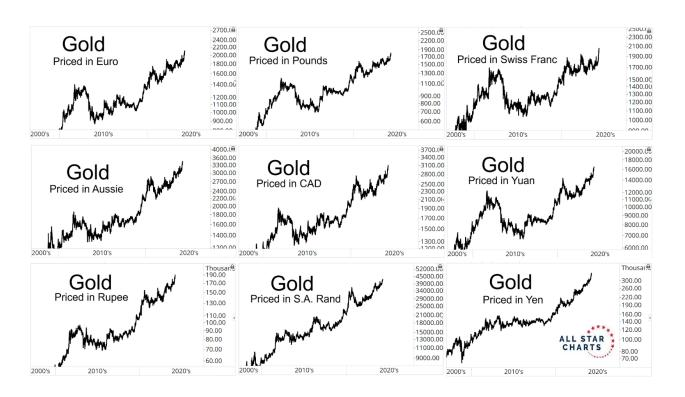
What is the trend for Gold telling us?

It's quite obvious when you do the math that there is a massive devaluation of currencies happening all around the world.

One by one, every single currency has broken down and is losing value relative to "Real Money".

Look at the trend for Gold when priced in each of these other currencies.

The higher these lines go, the more worthless the underlying currencies become in the Real world.



And now in 2024, the US Dollar has also fallen victim to this same global phenomenon.

The US Dollar was temporarily hanging in there the best compared to all the other currencies.

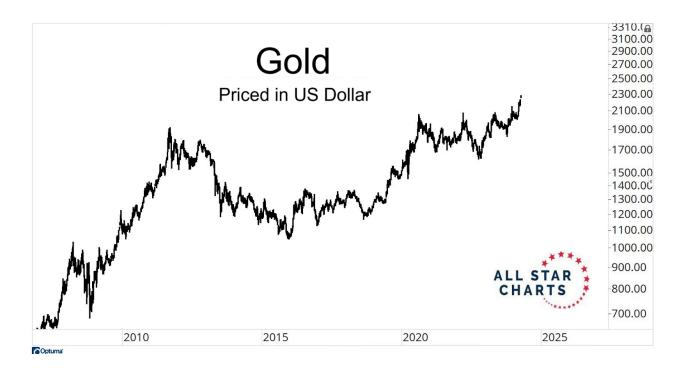




But this year the Dollar has now broken down as well.

Here is what Gold looks like priced in US Dollars.

This is the same Gold chart as the ones above, now breaking down to, what many would argue, is the strongest and "most important" currency.

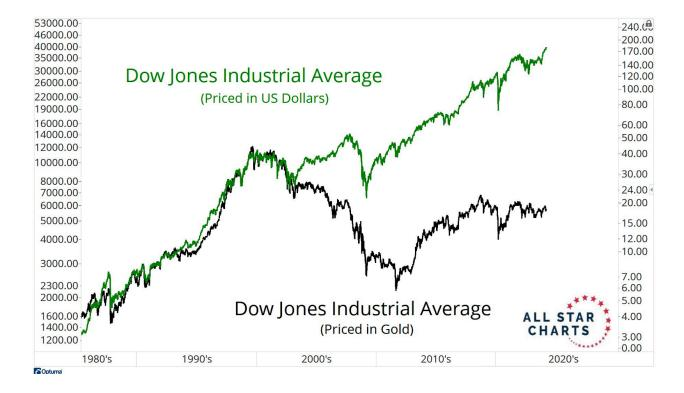


And it's not just the monetary implications.

When you look at stocks, you're also seeing similar struggles.

Here is a chart of the Dow Jones Industrial Average priced in "Paper Money" vs the Dow priced in "Real Money".





Look how much worse the stock market looks when priced in real money.

Think about it like this: If the denominator in an equation is consistently losing its value, then of course the price is going to rise.

Even if the numerator in the equation isn't rising at all, it will still appear like it is if the denominator continues to fall.

The denominator in countries all over the world have been falling relative to real money.

And now we're seeing it in the United States.

This is a longer-term structural trend, but now it's showing up in the near term as well.

When you combine longer-term trends with short-term breakouts, it creates incredibly profitable opportunities.





And that's exactly what we have today.

Here is that fresh breakout in Gold to new all-time highs.



This story is just getting going.

Investors have barely even recognized that it's happening.

Historically, that's what we see early on in trends.

And more specifically, in uptrends for precious metals you normally see Silver participating as well.

And that's exactly what we're seeing today with Silver making new multi-year highs.







So how high can these metals go this year?

Here are the most important levels that we're watching.

First is Gold.

This metal is already making all-time highs, so we're in uncharted territory.

Therefore we want to use our key extension levels to determine the measured moves.

The math adds up to the next targets being 2460 and then 3340.

That's where I think we're going over the short-term, on the way to much higher prices after that.





Now, with Silver not yet and new all-time highs, the shorter-term targets are calculated using retracements. The next level is above 35 for Silver before ultimately making its way back to those former all-time highs near 50.

But 35 is where I'm betting we get to next:



PRECIOUS METALS



I've been down this road before.

Some people don't know that early in my career I used to be a Gold Bug.

In the early- to mid-2000s, it was cool being a Gold Bug. All my heroes were Gold bugs.

But that's only because my heroes were trend followers. And Gold was going up AND it was outpacing the stock market.

I was in early and in often.

I was young and making money and I thought I was so smart.

And then I recall having a few conversations with my buddies out in Vancouver who were telling me about their 50 baggers and 100 baggers in the smaller junior mining stocks.

It made me feel like such a fool.

I spent all this time buying the Gold ETFs and large-cap Gold stocks thinking I was the next Warren Buffett.

But I was doing it all wrong.

My Canadian friends did it right. And they made exponentially more money than I did during that period.

For this cycle, I've promised myself and my family that I will not make that mistake again.

So I've been very selective in buying smaller market-cap gold and silver miners.





What's great about the market is that even the foreign mining companies, like in Canada or South Africa trade on U.S. exchanges no differently than the American miners.

So whether it's a U.S. company or foreign doesn't matter at all. It's the same as buying Apple or Exxon Mobil.

Therefore we can just focus on making money.

I hope you found this report informative.

I'm certainly going to keep you posted on the next Junior Miner that I'm accumulating aggressively.

We're early in the cycle and I know exactly how to play it.

I've been here before.

And I'm going to bring you along for the ride.

Talk soon!

JC Parets



Disclaimer

The information, opinions, and other materials contained in this presentation is the property of Allstarcharts Holdings, LLC and may not be reproduced in any way, in whole or in part, without express authorization of the copyright holder in writing. The statements and statistics contained herein have been prepared by Allstarcharts Holdings, LLC based on information from sources considered to be reliable. We make no representation or warranty, express, or implied, as to its accuracy or completeness. This publication is for the information of investors and business persons and does not constitute an offer to sell or a solicitation to buy securities. This document may include estimates, projections and other "forward-looking" statements, due to numerous factors, actual events may differ substantially from those presented. Opinions and estimates offered herein constitute Allstarcharts Holdings, LLC's judgment and are subject to change without notice, as are statements of financial market trends which are based on current market conditions. Any investment is subject to loss of capital and is only appropriate for persons who can bear that risk and the nature of an investment. Any comments or statements made herein do not necessarily reflect those of Allstarcharts Holdings, LLC or its affiliates (collectively, "Allstarcharts") and do not constitute investment advice. These materials are not intended to constitute legal, tax, or accounting advice or investment recommendations. Prospective investors should consult their own advisors regarding such matters. See full terms and conditions: http://allstarcharts.com/terms/

11